

# Deployment Summary

## What

The Deployments Summary tab shows you the effective action that your deployment will perform.


## When/Why

It is very important to review this tab to make sure that at minimum the number of devices being impacted makes sense. This is your opportunity to sanity-check your settings before you update the model and commit your changes.


## How

Note that no actions can be taken directly on the summary tab, but it gives you to overview to evaluate your deployment:


Summary of Target Scope

 1 Devices


=


 0 in Device Groups


+



 1 standalone


|



 1 Applications


 86.9 MB per Device (up to)


 Targets

Name	Type
 All iOS (non-Inv)	Client Group
 Sharedy McShared	iOS Client

 Exclusions

Name	Type
 HR	Client Group
 iPad - ask@filewave.com	iOS Client

 Payloads

Name	Type
 iOS App - Firefox: Private, Safe Browser	iTunes App

The tab shows the number of endpoints impacted, and the overall size of the deployment. Note that an explicit exclusion wins over an inclusion. (e.g. a device is in a group that has a payload assigned, but that device is also explicitly excluded means that that endpoint will NOT have the payload(s) installed.)

🔄Revision #2

★Created 10 July 2023 12:34:38 by Josh Levitsky

✎Updated 10 July 2023 19:47:30 by Josh Levitsky